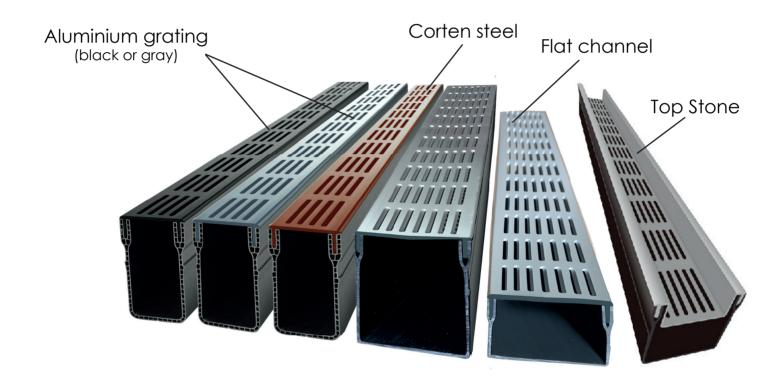


# STAR Drain DRAINAGE CHANNEL SYSTEMS

- Aluminium, corten steel or stainless steel gratings



### CLASS A 1.5

- Discreet channel system with top grating
- Aluminium (black or gray nature), corten steel or stainless steel gratings
- Easy and quick installation

- Flexible and easy adjustable layout
- High quality channels of extruded PVC for drainage of light traffic areas



### **PCK BELGIUM**



PCK Belgium is a company established in Belgium. It was started in June 2012, but it has gained expertise during a period of forty years in relation to drainage technology.

Our sales office in Vancouver (Canada) was opened in May 2018 to access the North American market.

Our products, the stylish Star Drain and Aqua Drain series, are currently being produced in three dimensions for all your drainage requirements. All products that we have developed are of a high quality and are processed using the most modern of technologies.

In 2023, we also decided to expand our range to more design and to do so in stainless steel We have also added a new black, Premium Black. This black has a rougher edge but still very attractive to install as line drainage.

PCK Belgium knows it supplies quality products that will withstand the ravages of time thanks to its choice of raw materials: PVC and aluminium.

PCK Belgium has the facilities that allows it to consolidate deliveries with different products, which guarantees that customers have a greater degree of flexibility in relation to stock.

Peter Schelstraete, 2021

### **TECHNICAL SPECIFICATIONS / MATERIALS**

#### **Description:**

STAR-Drain is a simple and discreet drainage channel system with drainage elements in high quality extruded PVC. The channels are easy to install - even for self-builders. The elements comes in lengths of 1000 mm, made easy to assemble with practical connection pieces, that are glued and clicked onto the channels from below. The channel elements can also be easily shortened to suitable lengths by using a hacksaw or an angle grinder

The channels are mounted with inserted top gratings of either black or natural gray aluminum, or corten steel. The gratings stabilizes the channels and creates a nice transition from the channel to the surrounding pavement.

STAR-Drain is available in channel widths and heights of 60 X 60 mm, 65x100 mm, 100x50 mm, and 100 x 100 mm.

A full range of accessories is available for the STAR-Drain channel system. Connectors, end pieces, corner elements and T-elements. Channel drains are established either from the bottom of the channel, with a vertical outlet, or through th end piece with a horizontal outlet. STAR-Drain is classified for load class A15 (1,5 tons). For light traffic areas, exclusively used by pedestrians, cyclists and the like.

Base element : Extruded PVC-profile

Gratings: Aluminium steel:

Anodized aluminium profile Nature gray or black coating.

Corten steel

Stainless steel

Materials: EN AW-6060 T66 / A 588 CORTEN

EN 573-3 NEN-ISO 10074 PVC (polyvinylchlorid)

**Dimension or weight:** Please look up listed data in table inside the brochure

**Load Class:** 15 kN (A15) - when installed in accordance with installation

instructions (page 10-11)

Approval standard : BS EN1433.2002

### STAR Drain "mini" 65 x 60 mm

### **ACCESSORIES**



Corner unit aluminium gray



Corner unit aluminium black



Corner unit corten steel



Closing end cap



T- unit aluminium gray



T- unit aluminium black



T- unit corten steel



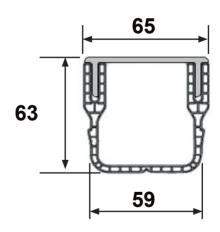
End cap with Ø 50 mm outlet



**Channel connector** 



Channel connector with Ø 80 mm vertical outlet



Maximum flow rate: 300 l/min.



### **STAR** Drain « mini »

65 x 60 mm



### **Product line-up**

N° art.	Description	Width mm	Height mm	Length mm	Load class	Weight kg
Channel e	lements (incl. gratings)					
150-2021	STAR-Drain MINI channel 1m, 65x60 mm. with gray aluminum grating	65	60	1000	A15	1,300
151-2021	STAR-Drain MINI channel 1m, 65x60 mm. with black aluminum grating	65	60	1000	A15	1,300
152-2021	STAR-Drain MINI channel 1m, 65x60 mm. with corten steel grating	65	60	1000	A15	2,400
Accessori	es (incl. gratings)					
157-2021	STAR-Drain MINI corner unit with gray aluminum grating, 65x60 mm	65	60	149 / 149	A15	0,380
160-2021	STAR-Drain MINI T unit with gray aluminum grating, for 65x100	65	60	156 / 182	A15	0,450
158-2021	STAR-Drain MINI corner unit with black aluminum grating, for 65x60	65	60	149 / 149	A15	0,380
161-2021	STAR-Drain MINI, T-unit with black aluminum grating, for 65x60	65	60	156 / 182	A15	0,450
159-2021	STAR-Drain MINI corner unit with corten steel grating, for 65x100	65	60	149 / 149	A15	0,630
162-2021	STAR-Drain MINI T-unit with corten steel grating, for 65x60	65	60	156 / 182	A15	0,730
Accessori	es (incl. gratings)					
153-2021	STAR-Drain MINI, Channel connector for 65x60	65	60	100	A15	0,071
154-2021	STAR-Drain MINI, vertical outlet with Ø80 mm outlet, for 65x60	65	60	100	A15	0,090
155-2021	STAR-DRAIN MINI, Closing end cap for 65x100	65	60	20	A15	0,019
156-2021	Star Drain MINI, Open end cap with Ø 50 mm outlet, for 65 x 60	65	60	20	A15	0,024

### **ACCESSORIES**



Falcon Line Mini Corner unit



Viking Line Mini Corner unit



Falcon Line Mini T-unit



Viking Line Mini T-unit



Diamond Line Mini Corner unit



Premium Black Line Mini Corner unit



Diamond Line Mini T-unit



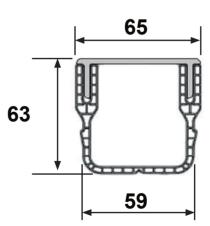
Premium Black Line Mini T-unit



Stainless steel Line Mini Corner unit



Stainless steel Line Mini T-unit




Maximum flow rate: 300 l/min.



### **Star Drain Mini Stainless Steel**

65 x 60 mm



N° art.	Description	Width mm	Height mm	Length mm	Load class	<b>Weight</b> kg
Channel e	elements (incl. gratings)					
163-2023	Falcon Line-goot MINI 1 m, 65 x 60 mm with grey stainless steel grating	65	60	1000	A15	1,800
164-2023	Viking Line-goot MINI 1 m, 65 x 60 mm with grey stainless steel grating	65	60	1000	A15	1,800
165-2023	Diamond Line-goot MINI 1 m, 65 x 60 mm with grey stainless steel grating	65	60	1000	A15	1,800
166-2023	Premium Black Line-goot MINI 1 m, 65 x 60 mm with black stainless steel grating	65	60	1000	A15	1,334
167-2023	Inox Line-goot MINI 1 m, 65 x 60 mm with grey stainless steel grating	65	60	1000	A15	1,840
Accessor	ies (incl. gratings)					
168-2023	Falcon Line-MINI corner unit with grey stainless steel grating for 65 x 60	65	60	149/149	A15	0,470
169-2023	Viking Line-MINI corner unit with grey stainless steel grating for 65 x 60	65	60	149/149	A15	0,470
170-2023	Diamond Line-MINI corner unit with grey stainless steel grating for 65 x 60	65	60	149/149	A15	0,470
171-2023	Premium Black Line-MINI corner unit with black stainless steel grating for 65 x 60	65	60	149/149	A15	0,350
172-2023	Inox Line-MINI corner unit with grey stainless steel grating for 65 x 60	65	60	149/149	A15	0,470
173-2023	Falcon Line-MINI T-unit with grey stainless steel grating for 65 x 60	65	60	156/182	A15	0,530
174-2023	Viking Line-MINI T-unit with grey stainless steel grating for 65 x 60	65	60	156/182	A15	0,530
175-2023	Diamond Line-MINI T-unit with grey stainless steel grating for 65 x 60	65	60	156/182	A15	0,530
176-2023	Premium Black Line-MINI T-unit with black stainless steel grating for 65 x 60	65	60	156/182	A15	0,400
177-2023	Inox Line-MINI T-unit with grey stainless steel grating for 65 x 60	65	60	156/182	A15	0,530

### STAR Drain 65 x 100 mm

### **ACCESSORIES**



Corner unit aluminium gray



Corner unit aluminium black



Corner unit corten steel



Closing end cap



T- unit aluminium gray



T- unit aluminium black



T- unit corten steel



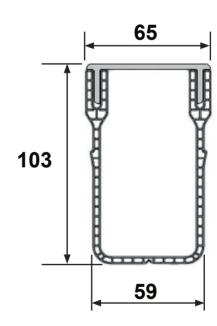
End cap with Ø 50 mm outlet



**Channel connector** 




Channel connector with Ø 86 mm vertical outlet



Maximum flow rate: 360 l/min.



## **STAR Drain** 65 x 100 mm



### **Product line-up**

	t inio ap							
N° art.	Description	Width mm	Height mm	Length mm	Load class	Weight kg		
Channel e	elements (incl. gratings)							
100-2018	STAR Drain-channel 1 m, 65 x 100 mm with gray aluminium grating	65	100	1000	A15	1,750		
101-2018	STAR-Drain channel 1m, 65x100 mm. with gray aluminum grating	65	100	2000	A15	3,500		
102-2018	STAR-Drain channel 1m, 65x100 mm. with black aluminum grating	65	100	1000	A15	1,750		
103-2018	STAR-Drain channel 1m, 65x100 mm. with black aluminum grating	65	100	2000	A15	3,500		
104-2018	STAR-Drain channel 1m, 65x100 mm. with corten steel grating	65	100	1000	A15	2,800		
Accessori	ies (incl. gratings)							
109-2018	STAR-Drain corner unit with gray aluminum grating for 65x100	65	100	149 / 149	A15	0,625		
110-2018	STAR-Drain T-unit with gray aluminum grating for 65x100	65	100	156 / 182	A15	0,700		
111-2018	STAR-Drain corner unit with black aluminum grating for 65x100	65	100	149 / 149	A15	0,625		
112-2018	STAR-Drain T-unit with black aluminum grating for 65x100	65	100	156 / 182	A15	0,700		
113-2018	STAR-Drain corner unit with corten steel grating for 65x100	65	100	149 / 149	A15	0,990		
114-2018	STAR-Drain T-unit with corten steel grating for 65x100	65	100	156 / 182	A15	1,280		
Accessori	ies (without gratings)							
105-2018	STAR-Drain, channel connector for 65 x 100	65	71	100	A15	0,095		
106-2018	STAR-Drain, vertical outlet with Ø80 mm outlet, for 65x100	65	71	100	A15	0,105		
107-2018	STAR-Drain, Closing end cap for 65 x 100	65	100	20	A15	0,030		
108-2018	STAR-Drain, Open end cap with Ø50 mm outlet, for 65x100	65	100	20	A15	0,030		
115-2020	STAR-Drain, channel connector 'one leg' for 65x100	65	100		A15	0,089		
116-2020	STAR-Drain, channel connector ith vertical outlet 75mm 'single leg' - for 65x100	65	100		A15	0,089		

### **ACCESSORIES**



Falcon Line Corner unit



Viking Line Corner unit



Falcon Line T-unit



Viking Line T-unit



Diamond Line Corner unit



Premium Black Line Corner unit



Diamond Line T-unit



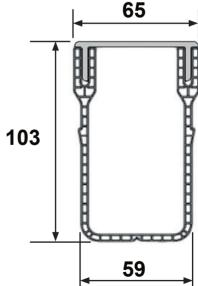
Premium Black Line T-unit



Stainless Steel Line Corner unit



Stainless steel Line T-unit




Maximum flow rate: 360 l/min.



### **Star Drain Stainless Steel**

65 x 100 mm



N° art.	Description	Width mm	Height mm	Length mm	Load class	<b>Weight</b> kg
Channel e	elements (incl. gratings)					
117-2023	Falcon Line-goot 1 m, 65 x 100 mm with grey stainless steel grating	65	100	1000	A15	2,230
118-2023	Viking Line-goot 1 m, 65 x 100mm with grey stainless steel grating	65	100	1000	A15	2,230
119-2023	Diamond Line-goot 1 m, 65 x 100 mm with grey stainless steel grating	65	100	1000	A15	2,230
120-2023	Premium Black Line-goot 1 m, 65 x 100 mm with black stainless steel grating	65	100	1000	A15	1,740
121-2023	Inox Line-goot 1 m, 65 x 100mm with grey stainless steel grating	65	100	1000	A15	2,245
Accessor	ies (incl. gratings)					
122-2023	Falcon Line-corner unit with grey stainless steel grating for 65 x 100	65	100	149/149	A15	0,580
123-2023	Viking Line-corner unit with grey stainless steel grating for 65 x 100	65	100	149/149	A15	0,580
124-2023	Diamond Line-corner unit with grey stainless steel grating for 65 x 100	65	100	149/149	A15	0,580
125-2023	Premium Black Line-corner unit with black stainless steel grating for 65 x 100	65	100	149/149	A15	0,455
126-2023	Inox Line-corner unit with grey stainless steel grating for 65 x 100	65	100	149/149	A15	0,570
127-2023	Falcon Line-T-unit with grey stainless steel grating for 65 x 100	65	100	156/182	A15	0,690
128-2023	Viking Line-T-unit with grey stainless steel grating for 65 x 100	65	100	156/182	A15	0,690
129-2023	Diamond Line-T-unit with grey stainless steel grating for 65 x 100	65	100	156/182	A15	0,690
130-2023	Premium Black Line-T-unit with black stainless steel grating for 65 x 100	65	100	156/182	A15	0,510
131-2023	Inox Line- T-unit with grey stainless steel grating for 65 x 100	65	100	156/182	A15	0,650

### AQUA Drain 100 x 100 mm

### **ACCESSORIES**



Corner unit aluminium gray



Corner unit aluminium black



Corner unit stainless steel



**Connection part** 



T- unit aluminium gray



T- unit aluminium black



T- unit stainless steel



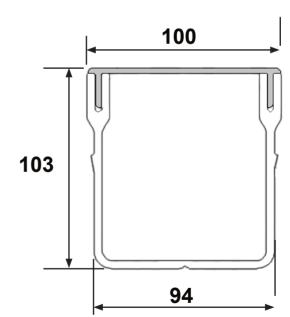
Connection part with Ø 110 mm outlet



Closing end cap



Closing end cap with Ø30 mm outlet





Maximum flow rate: 400 l/min.

### AQUA Drain 100 x 100 mm





### **Product line-up**

	<u> </u>	_				
N° art.	Description	Width mm	Height mm	Length mm	Load class	<b>Weight</b> kg
Channel e	elements (incl. gratings)					
300-2020	STAR-Drain channel 1m, 100x100 mm. with gray aluminum grating	100	100	1000	A15	2,900
301-2020	STAR-Drain channel 2m, 100x100 mm. with gray aluminum grating	100	100	2000	A15	5,800
305-2020	STAR-Drain channel 1m, 100x100 mm. with black aluminum grating	100	100	1000	A15	2,900
306-2020	STAR-Drain channel 2m, 100x100 mm. with black aluminum grating	100	100	2000	A15	5,800
302-2020	STAR-Drain channel 1m, 100x100 mm. with gray aluminum grating, drain holes on 1 side	100	100	1000	A15	2,850
307-2020	STAR-Drain channel 1m, 100x100 mm. with black aluminum grating, drain holes on 1 side	100	100	1000	A15	2,850
303-2020	STAR-Drain channel 1m, 100x100 mm. with gray aluminum grating, drain holes on 2 sides	100	100	1000	A15	2,800
308-2020	STAR-Drain channel 1m, 100x100 mm. with black aluminum grating, drain holes on 2 sides	100	100	1000	A15	2,800
304-2020	STAR-Drain channel 1m, 100x100 mm. with gray aluminum grating, drain holes in bottom	100	100	1000	A15	2,850
309-2020	STAR-Drain channel 1m, 100x100 mm. with black aluminum grating, drain holes in bottom	100	100	1000	A15	2,850
318-2023	STAR-Drain channel 1m, 100x100 mm. with grey stainless steel grating	100	100	1000	A15	4,080
Accessor	ies (incl. gratings)					
314-2020	STAR-Drain corner unit with gray aluminum grating for 100x100	100	100	197 / 197	A15	0,650
315-2020	STAR-Drain T-unit with gray aluminum grating for 100x100	100	100	196 / 272	A15	0,795
316-2020	STAR-Drain corner unit with black aluminum grating for 100x100	100	100	197 / 197	A15	0,650
317-2020	STAR-Drain T-unit with black aluminum grating for 100x100	100	100	196 / 272	A15	0,795
319-2023	STAR-Drain corner unit with grey stainless steel grating for 100x100	100	100	197/197	A15	1,040
320-2023	STAR-Drain T-unit with grey stainless steel grating for 100x100	100	100	196/272	A15	1,240
Accessor	ies (wihtout gratings)					
310-2020	Star Drain, Channel connector for 100 x 100	100	71	135	A15	0,160
311-2020	STAR-Drain, vertical outlet with Ø110 mm outlet, for 100x100	100	71	135	A15	0,165
312-2020	Star Drain, Closing end cap for 100 x 100	100	100	20	A15	0,065
313-2020	STAR-Drain, Open end cap with Ø75 mm outlet, for 100x100	100	100	20	A15	0,072

www.pck-belgium.com

### AQUA Drain 100 x 50 mm

### **ACCESSORIES**



Corner unit aluminium gray



Corner unit aluminium black



Corner unit stainless steel



Closed end cap



T- unit aluminium gray



T- unit aluminium black



T- unit stainless steel



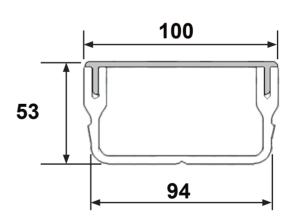
Closed end cap with Ø 30mm outlet



**Channel connector** 



Channel connector with Ø 110 mm vertical outlet



Maximum flow rate: 330 l/min.



### **AQUA** Drain

100 x 50 mm



### **Product line-up**

	N° art.	Description	Width mm	Height mm	Length mm	Load class	Weight kg
	Channel E	ilements (incl. gratings)					
	200-2020	STAR-Drain channel 1m, 100x50 mm. with gray aluminum grating	100	50	1000	A15	2,460
	201-2020	STAR-Drain channel 2m, 100x50 mm. with gray aluminum grating	100	50	2000	A15	4,920
	202-2020	STAR-Drain channel 1m, 100x50 mm. with black aluminum grating	100	50	1000	A15	2,460
	203-2020	STAR-Drain channel 2m, 100x50 mm. with black aluminum grating	100	50	2000	A15	4,920
NEW	213-2020	STAR-Drain channel 1m, 100x50 mm. with stainless steel grating	100	50	1000	A15	3.620
	Accessori	ies (incl. gratings)					
	208-2020	STAR-Drain corner unit with gray aluminum grating for 100x50	100	50	197 / 197	A15	0,580
	210-2020	STAR-Drain T-unit with gray aluminum grating for 100x50	100	50	196 / 272	A15	0,725
	209-2020	STAR-Drain corner unit with black aluminum grating for 100x50	100	50	197 / 197	A15	0,580
	211-2020	STAR-Drain T-unit with black aluminum grating for 100x50	100	50	196 / 272	A15	0,725
NEW	214-2020	STAR-Drain corner unit with stainless steel grating for 100x50	100	50	197 / 197	A15	0,900
NEW	215-2020	STAR-Drain T-unit with stainless steel grating for 100x50	100	50	196 / 272	A15	1,200
	Accessori	ies (without gratings)					
	204-2020	Star Drain, Channel connector for 100 x 50	100	21	135	A15	0,105
	205-2020	STAR-Drain, vertical outlet with Ø110 outlet, for 100x50	100	21	135	A15	0,125
	206-2020	Star Drain, Closing end cap for 100 x 50	100	50	20	A15	0,037
	207-2020	STAR-Drain, Open end cap with Ø30 outlet, for 100x50	100	50	20	A15	0,045

### **ACCESSORIES**



Corner unit aluminium gray



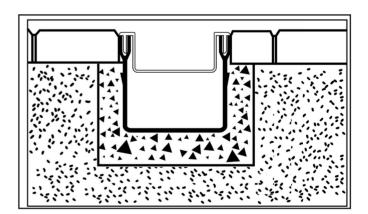
Corner unit aluminium black



T- unit aluminium gray



T- unit aluminium black



Maximum flow rate: 400 l/min.

### TOP Stone 100 x 100 mm




### **Product line-up**

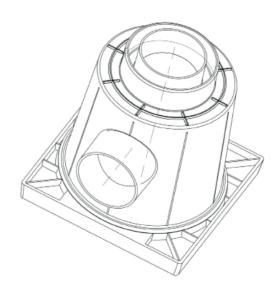
N° art.	Description	Width mm	Height mm	Length mm	Load Class	Weight kg
Channel E	Elements (incl. gratings)					
900-2022	Channel Top Stone 1 m, 100 x 100 mm with gray aluminum grating	100	50	1000	A15	2,912
901-2022	Channel Top Stone 1 m, 100 x 100 mm with black aluminum grating	100	50	1000	A15	2,912
Accessori	ies (incl. gratings)					
902-2022	Top Stone corner unit with gray aluminum grating for 100 x 100	100	50	197/197	A15	0,700
904-2022	Top Stone T-unit with gray aluminum grating for 100 x 100	100	50	196/272	A15	0,900
903-2022	Top Stone corner unit with black aluminum grating for 100 x 100	100	50	197/197	A15	0,700
905-2022	Top Stone T-unit with black aluminum grating for 100 x 100	100	50	196/272	A15	0,900
Accessori	ies (without gratings)					
310-2022	Star Drain, Channel connector for 100 x 100	100	71	135	A15	0,160
311-2022	STAR-Drain, vertical outlet with Ø110 outlet, for 100 x 100	100	71	135	A15	0,165
312-2022	Star Drain, Closing end cap for 100 x 100	100	100	20	A15	0,065
313-2022	STAR-Drain, Open end cap with Ø30 outlet, for 100 x 100	100	100	20	A15	0,072

STAR Point NEW!













### **Product Line-up**

N° art.	Description	Width mm	Height mm	Length mm	Load Class	<b>Weight</b> kg
Channel e	elements (incl gratings)					
800-2022	Star Point- 200 x 200 mm with outlet 75mm - bottom outlet 75/110mm with closing cap - Grey	20	21	20	A15	1,500
801-2022	Star Point- 200 x 200 mm with outlet 75mm - bottom outlet 75/110mm with closing cap - Black	20	21	20	A15	1,500
802-2022	Star Point- 200 x 200 mm with outlet 75mm - bottom outlet 75/110mm with closing cap - PVC	20	21	20	A15	1,250

Supplies NEW!


### Supplies for our range



**Clock Drill 45mm** 



Clock Drill 75mm




### **SUPPLIES**



### **Product Line-up**

N° art.	Description	Width mm	Height mm	Length mm	Load class	Weight kg
Clock Dri	II .					
1000-2023	Clock Drill of diameter 45mm, for Star Drain 65/100 & Mini 65/60	45		85	n/a	0,120
1001-2023	Clock Drill of diameter 75mm, for Aqua Drain 100/100 & 50/100	75		95	n/a	0,304
Lifting too	8 Inspection rubber					
1002-2023	Liftingtool for drainage gratings Star Drain, Mini Drain en Aqua Drain				n/a	0,010
1003-2023	Inspection rubber Star Drain 65/100	45	65	108	n/a	0,050

Displays NEW!







**Display Galvanised** 

Display Anthracite/Gray




3D Box Star Drain




3D Box Alu Side Drain - Inspection cover

### **DISPLAYS**



### **Product Line-up**

N° art.	Description	Width mm	Height mm	Length mm	Load class	Weight kg
Displays						
1004-2023	Display galvanised natural for Star Drain 65/100 and Mini 65/60	370	1400	500	N.V.T.	15 kg
1005-2023	Display anthracite / gray for Star Drain 65/100 and Mini 65/60	370	1400	500	N.V.T.	15 kg
3D Box						
1006-2023	3D Box of Star Drain 65/100	1000	350	550	N.V.T.	20 kg
1007-2023	3D Box of Alu Side drain and inspection cover	1000	350	550	N.V.T.	20 kg



### **Stainless Steel range**

#### What is stainless steel?

Stainless steel is known for its versatile and wear-resistant material. It can be used both indoors and outdoors. In fact, stainless steel is not completely free of rust. There is even a layer of rust on the metal, called the oxide layer. This thin oxide layer is clear in color and not visible. This is in contrast to rust on normal steel, which is easy to see and leaves brown stains on the material. The oxide layer on stainless steel is present on the entire surface and acts as a kind of protective layer. It stops the oxidation process and thus actually prevents "rusting.

This protects the metal from external influences.

PCK Belgium has something for everyone by designing different designs. Also available in different sizes

Specification stainless steel grating thickness 2mm, 1.4301 AND ISO 9445/10088-2



#### Stainless Steel - Designs

#### **Falcon Line**

The rounded part of the design offers a nice contrast to any environment

### **Viking Line**

To find the name of this design, of course, this was easy With the viking boats outlined on the design, we came immediately to the conclusion with "Viking

#### **Diamond Line**

Diamonds are always the perfect image to have as a design Sleek but also very pleasant to look at







### **CORTEN STEEL**

#### What is corten steel?

Corten steel has in recent years become more and more popular in many architectural outdoor projects due to the natural oxidizing finish, which creates a very special and unique look and minimizes the need for maintenance.

Corten is a special steel alloy, developed to avoid the need for painting and maintenance. When corten steel is exposed to weather and wind, in time the surface acquires a stable and rust-like patina, which increases the steel's resistance to atmospheric corrosion compared to other types of steel.

Corten steel resists corrosive effects of rain, snow, ice, fog and other meteorological conditions by forming a coating of dark brown oxidation over the metal, which prevents deeper penetration and removes the need for paint and rust prevention maintenance.

In short, the steel is allowed to rust on the surface, thereby forming a protective coating that reduces the rate of future corrosion.



### When you purchase Star - Drain wih gratings in corten steel

When you purchase STAR-Drain with grates of corten steel, the patina may not have had the time to fully develop, at the time of delivery.


The grating may look something like in the picture below.

During the patination process, rain water may get a rusty brown color and leave stains and discoloration to the surrounding (porous) surfaces.

We recomend seperated storage of the gratings, in a place where the patina can fully develop, until they look like in below picture. Depending on the time of year, this takes just a few weeks of exposure to moisture and fresh air







### **INSTALLATION INSTRUCTIONS**

STAR-Drain is a drainage channel system that consists of a plastic (PVC) channel element with an aluminum or corten steel grating. The drainage channel is for use around the home, in areas with no traffic or light traffic only (pedestrians, trollies, cyclists, etc.).

- 1. With STAR-Drain, the water from the channel can be discharged to either the sewer or an infiltration system (LAR) through optionally a side or a vertical bottom outlet. By directing the water to an infiltration system (LAR), you work sustainably to improve the soil's water balance
- 2. To make a horisontal end outlet, use the open end cap with integrated outlet connection.Ø30 mm, Ø50 mm or Ø75 mm depending on channel model. For a vertical bottom outlet,use the vertical outlet connection (find both connection units available in accessories).For vertical bottom outlet first drill a hole of 45-50 mm (or 90-95 mm depending on channelmodel) in the bottom of the channel using a hole saw, exactly next to the location of thedrain. Then glue and mount the bottom outlet connection unit to the bottom side of the channel

#### Attention:

- 1. Connect a suitable number of drain oullets per channel string depending on the inflowarea. You can prevent odors by installing a siphon when connecting to the waste water sewer.
- 2. Make a trench of approx. 15 cm deep for the foundation. The foundation must have minimum dimensions: 5 cm high and 10 cm wide.
- 3. Apply stabilized sand in the trench in the ratio 1 : 3 (cement : sand). Adjust the mixture to the desired height. Click the connecting pieces around the channel elements and adjust to the correct height. Fill the trench to the bottom of the pavement with sand cement.
  - NB! Always leave the grate in the channel element during installation, to avoid any deformation of the channel
- 4. Carefully compact the foundation strip around the channel, leaving the channel in its original form.
- **TIP:** ✓ With new paving, we advise you to tension a wire to determine the height level Always set the grate 4mm below the wire.
  - ✓ If you install the channel in existing paving, we advise you to make a wooden template with the desired height, which you can strike off
  - ✓ When the channel is laid along an upright wall, the flaps of the connecting piece must be cut off on that side.
- 5. You have the option of shortening both the channel element and the grate to any desired length using a hacksaw or an angle grinder
- 6. The end are attached to channel ends. due to the difrence in the expansion coefficient of plastic (channel) and aluminium and corten steel (grates) a small deviation in length may possibly occur over time between the channels and the grates
- 7. All plastic parts can be connected to each other in waterproof joints using PVC glue

### **FAQ**

#### Is the Star-Drain or Aqua Drain grid subject to oxidation?

No, because the aluminium grid is anodised in accordance with maritime quality specifications.

#### Can we drive over the Star-Drain and Aqua Drain with a vehicle?

Yes, with a maximum speed of 30km/h and provided that th draingae has been installed in accordance with the installation instructions.

#### Where and for which application can I use the drainage exactly?

In the area where the Star Drain and Aqua Drain must be installed. Consult the architect, contractor or specialised construction material trader where you want to install the drainage. Obviously, if there is much precipitation in an area, a wider drain must be installed, such as the Aqua Drain, and in drier areas, a narrower drain, such as the Star Drain.

#### Which is the maximum flow rate of the Star-Drain and the Aqua Drain?

- Star Drain 65/100 360 l/m.
- Aqua Drain 50/100 330 l/m.
- Aqua Drain 100/100 400 l/m.

#### Can the plastic channel and the aluminium grid be shortened?

Yes, they can be shortened by using the appropriate tools. Ensure that any sharp edges are removed after shortening both in relation to the PVC channel and the aluminium grid.

#### Can the line drain be installed on a balcony or terrace?

Yes, the Aqua Drain 50/100 has been especially designed for this application. Due to its height of 50 mm, this is the right drain for this.

#### Can the line drain be recycled?

Yes, all products designed by PCK Belgium can be fully recycled. Both the plastic channel and the aluminium grid can therefore be recycled.

















Please find more info www.pck-belgium.com Recently you can order online



